Draft Cost Estimation Manual for Road Maintenance Works South Rift Region

Fourth Revised Edition | April 2025

COST ESTIMATION MANUAL FOR ROAD MAINTENANCE WORKS

© Government of Kenya First Edition, 2011 Second Revised Edition, 2019 Third Revised Edition, 2022 Fourth Revised Edition, 2025 Nairobi

Contents

Acknow	rledgement	 i
Abbrevi	ations and Acronyms	 iii
Glossan	y of Terms	 v
Glossal	y Or Terris	, v
I. Int	roduction	 I
1.1.	Purpose of the Manual	 I
1.2.	Application of the Manual	l
2. Co	• •	
2.1.		
2.2.	Cost configuration	2
2.3.		
2.4.		
2.5.	<u> </u>	
2.6.		
2.7.	Overheads and Profit	 8
2.8.	Revision Highlights	 9
3. Un	it Rates List	 11
APPEN	DICES	 18
Anne	ndix I – Work Items	19

Acknowledgement

Kenya Roads Board through the Director General, Rashid Mohamed, MBS, would like to express sincere gratitude to the Inter-Agency Cost Estimation Task Force for its initiative towards the update and publication of the Cost Estimation Manual, 2025. In particular, gratitude goes to the Kenya Roads Board Project Implementation Team led by the Director Policy and Planning, Eng. Tom Omai, Deputy Director Policy and Planning, Eng. Victor Odula, Deputy Project Manager, Thomas Bundi, assisted by Eng. Tabitha Kariuki.

We further extend special thanks to the following Road Agencies and organisations that participated in the Cost Estimation 2025 validation workshop:

Chief Engineer Roads, State Department of Roads

Kenya National Highways Authority (KeNHA)

Kenya Urban Roads Authority (KURA)

Kenya Rural Roads Authority (KeRRA)

Kenya Wildlife Services (KWS)

This Manual would not have come to fruition without the dedication and the technical support provided by the Consultant, M/s ITEC Engineering Ltd.

Finally, we wish to acknowledge and thank the team from the Chief Engineer Roads and Road Authorities that were involved in Cost Estimation validation workshop for their valuable contributions.

Abbreviations and Acronyms

AASHTO American Association of State Highway and Transportation Officials

AC Asphalt Concrete

CBR California Bearing Ratio

Japan International Cooperation Authority

KeNHA Kenya National Highways Authority

KeRRA Kenya Rural Roads Authority

KNBS Kenya National Bureau of Statistics

KRB Kenya Roads Board

KURA Kenya Urban Roads Authority

KWS Kenya Wildlife Service

MDD Maximum Dry Density

MoTIHUD & PW Ministry of Transport, Infrastructure, Housing, Urban Development and Public

Works

MTD Mechanical and Transport Division

PPRA Public Procurement Regulatory Authority

PVC Polyvinyl Chloride

RAs Road Agencies / Authorities

RMS Road Management System

VAT Value-added Tax

Glossary of Terms

Abutment Structure support to bridge deck and retains the road embankment.

Adhesion Sticking quality, for example, holding aggregate to the binder in chip sealing.

Aggregate Crushed local rock or stone.

Apron Floor of concrete, masonry or stone at the inlet or outlet of a culvert or

waterway to prevent scour.

Asphalt Concrete Road construction material usually comprising a mixture of bitumen and

aggregate, also known as hot-mix or hot-rolled asphalt.

Base Course The main structural element of the pavement, between the surface course

and subbase.

Benching A stepped platform cut in an embankment to prevent earth slipping and

improve slope stability. Can also be used as a stepping to provide a level base

for additional fill material.

Berm A low ridge or bund of soil to collect or redirect surface water.

Binder An adhesive material, usually bitumen or bitumen emulsion, used to seal the

road surface, also providing a waterproof layer to receive and hold aggregate. The most common binders are bitumen based. A binder is also used to hold

aggregate together in bituminous mixtures.

Binder Course The layer forms part of the bituminous surfacing immediately below the

wearing course.

Bitumen (called asphalt cement in the US) is a black to dark brown sticky

material composed principally of high-molecular-weight hydrocarbons. Most bitumen is derived from the distillation of crude oil. Bitumen is a

thermoplastic material that gradually liquefies when heated.

Borrow Pit An excavation outside the road limits from which suitable material is

obtained, usually for earthwork or re-gravelling operations.

concrete.

Bridge A structure with a span of 6 metres or more providing a means of transit

above land and/or water or above an obstruction, whether natural or

artificial.

Camber (Cross Fall) The transverse slope applied to the carriageway on a section of straight

alignment.

Causeway Low-level structure constructed across streams or rivers with openings to

permit water to pass below road level.

Carriageway The part of the road used by vehicular traffic.

Catchment Area The area from which water runs off by gravity to a collecting point.

Catch pit A covered, accessible chamber with a sump for collection of silt forming part

of the drainage system and permitting inspection and maintenance of

underground drainage pipes.

Centre-line The middle of the carriageway, normally marked with a yellow dashed line

on a paved road.

Compaction Compacting embankment by roller to increase the density of soil what

composes embankment body. It causes to improve mechanical properties

of soil.

Cross-fall The transverse gradient or fall across a formation or pavement.

Cross-section Section through the road construction at right angles to the centre-line.

Crown The highest part of a cambered surface, usually on or near the centre-line.

Culvert A duct, usually rectangular or circular, for carrying surface water under the

road.

Cut (Cutting) Excavation in natural ground usually with graded slopes.

Cut-off Drain A drain cut to intercept surface water flowing from adjacent land and to

prevent it reaching a pavement or other prepared surface.

Cut Slope A soil plane constructed at an angle to the horizontal.

Cycleway The track which is mainly used for bicycle traffic. The track is separated

with other parts of road by kerb stone or its similar structures.

Ditch (Drain)

A long narrow excavation designed or intended to collect and drain off

surface water.

Drainage The interception and removal of ground and surface water by artificial or

natural means.

Drainage Channel A waterway or gutter to carry away surface water.

Drift or Ford A stream or river crossing at bed level over which the stream or river water

can flow.

Earthworks General term of construction works involving soil and rocks (e.g.

excavation, loading, hauling, spreading and compaction).

Embankment Slope An artificially constructed soil plane at an angle to the horizontal.

Fill (Embankment) Earthworks constructed below the pavement raising the road above the

surrounding natural ground level.

Footbridge The overpass bridge crossing carriageway/railway to ensure the safety of

pedestrian and smooth vehicle traffic.

Footpath The track which is mainly used for pedestrian. The track is separated with

other parts of road by kerb stone or its similar structures.

Gabion The steel mesh cage filled with cobble stone or crushed stone. This is mainly

used for revetment and foot protection.

Gravel A non-cohesive, coarse granular material, resulting from natural

disintegration of rock with or without finer material. In general, the particles are irregular or flaky. It is used as material of surface course and to correct

loss of shape, ruts, potholes and erosion gullies.

Guardrail A safety barrier on embankment or river crossing

Gutter A shallow waterway provided at the edge of the road to carry surface water

longitudinally.

Headwalls The walls located on the top of outlet/inlet of culvert. The walls of inlet

direct the flow into the culvert, while the walls of outlet provide a transition from the culvert to the outlet channel. Headwalls also protect the

embankment from erosion by flood waters.

Inlet The point at which surface water enters a pipe culvert or box culvert.

Invert The lowest point of the internal cross section of a ditch or culvert.

Lane The width of carriageway required to accommodate one line of traffic.

Manhole Accessible chamber with a cover forming part of the drainage system and

permitting inspection and maintenance of underground drainage pipes.

Mitre Drain Short, open, skew ditches used to remove water from the roadside ditches

or gutters. Use of this reduces the necessary size of the side ditches and

minimizes the velocity of water and thereby the risk of erosion.

Original Ground Level Line of natural ground.

Outfall The point at which water discharges from a pipe or box culvert.

Paved Road For the purpose of this manual a paved road is a road with a concrete

surface, concrete block, bituminous surface or surface dressing.

Pavement The road structure above the formation, designed to spread the loading

over the base and subbase.

concrete.

Premix is a paving material manufactured by mixing aggregates, filler and

bitumen. Most premix is mixed and placed hot. Premix is used in the

construction of wearing course, binder courses and base courses.

Prime Coat

A coating of low viscosity binder applied to a surface of stabilised or

naturally compacted soil before sealing or paving.

Road Reserve (Right-of-

way)

The area within the road limits over which members of the public have the

right to pass and re-pass.

Road Furniture Road or street furniture e.g., traffic sign, traffic board, traffic signal, lane

marking, guardrail, street light, etc.

Roadway The portion of a road including shoulders for vehicular use.

Scour Checks The structures to prevent scouring of drains. Simple scour checks may be

constructed of wood pegs or stones. All scour checks should have an apron downstream built of stones or grass turves pinned to the ditch invert with

wooden pegs.

Shoulder Paved or unpaved part of the road next to the outer edge of the pavement.

The shoulder provides side support for the pavement and allows vehicles

to stop or pass in an emergency.

Side Drain Drain beyond the shoulders, parallel to the centre-line, to take the run- off

from the road surface.

Slope A natural or artificially constructed soil plane at an angle to the horizontal.

Sub-base The layer of material between the base course and the subgrade.

Subgrade Upper layer of the soil that supports the pavement

Superelevation Raising outside edge level of the road above the inner edge level on curves

to reduce the effect of centrifugal forces and minimize sliding, skidding,

tipping and rolling over of vehicles through curves.

Surfacing Top layer of the pavement. Consists of wearing course, and sometimes a

base course or binder course.

Surface Dressing A sprayed or hand-applied film of bitumen followed by the application of a

layer of stone chippings, which is then rolled.

Tack Coat Asphalt material to bond lower layer (asphalt material or cement) and

upper layer (asphalt mixture). It is sprayed on surface of lower layer.

Traffic Lane The portion of the carriageway defined by road marking for the movement

of a single line of vehicles.

Transverse Joint Joint at right angles to the road centre-line.

Transverse Joint Taper Slope or ramp of asphalt mix at the end of a freshly laid asphalt course.

Unpaved Road For the purpose of this manual an unpaved road is a road with a gravel or

earth surface.

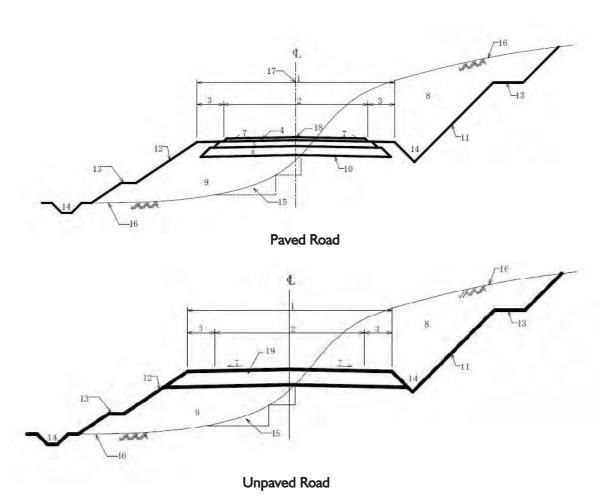
Wearing Course The part of the road surface in contact with traffic wheels.

Wing-wall Retaining wall at a bridge abutment to retain and protect the embankment fill

behind the abutment.

Cross Section

The typical cross sections of paved, unpaved and urban roads are as follows:



I. Roadway	2. Carriageway	3. Shoulder	4. Surfacing	5. Base
6. Sub-base	7. Camber (Cross Fall)	8. Cut	9. Embankment	10. Subgrade
II. Cut Slope	12. Embankment Slope	13. Berm	14. Side Ditch	15. Benching
16. Natural Ground Level	17. Centre-line	18. Marking	19. Gravel	20. Footpath
21 Road Reserve	22 Pavement	23 Side Ditch	24 Boundary Stone	

1. Introduction

The Kenya Vision 2030 is the long-term vision which aspires that Kenya becomes a globally competitive and prosperous country by the year 2030. The plan is anchored on three pillars: The Economic, the Social and the Political. Infrastructure is considered one of the foundations and enablers of macroeconomic stability to support the three main pillars. The 2025 edition of the Cost Estimation Manual (CEM) for Road Maintenance Works builds upon Kenya's commitment to sustainable infrastructure development as outlined in the Kenya Vision 2030 and the ongoing Fourth Medium Term Plan (MTP IV) 2023–2027. As infrastructure continues to serve as a key enabler of economic growth and social transformation, the roads sub-sector plays a central role.

Originally developed in 2011 by the Ministry of Transport, Infrastructure, Housing, Urban Development and Public Works (MoTIHUD&PW) with support from the Japan International Cooperation Agency (JICA), the CEM has undergone several revisions—in 2017, 2019, and most recently in 2022—to align with technological advancements, market trends, and evolving construction practices. The 2025 edition consolidates these updates and introduces refinements to ensure the manual remains responsive to current industry needs, while promoting transparency, efficiency, and value for money in road maintenance investments.

1.1.Purpose of the Manual

The 2025 CEM is intended to provide a standardized, transparent, and data-driven approach to estimating the cost of road maintenance works in Kenya. By promoting consistency and predictability in cost estimation, the manual helps improve accountability and decision-making in the roads sector. It serves as a practical guide for engineers, contractors, road agencies, and procurement entities by:

- Defining cost elements and unit rates based on realistic inputs and methodologies.
- Supporting the preparation of consistent, accurate, and defensible estimates.
- Facilitating fair competition during procurement through reliable benchmarking.
- Informing the planning and budgeting of maintenance works at national and county levels.

1.2. Application of the Manual

The manual is to be used throughout the project cycle, with specific application in the following areas:

- Preparation of Engineer's Estimates for tendering by procurement entities, serving as a baseline for evaluating bids.
- Development of annual and medium-term maintenance plans by Road Agencies and County Governments.
- Project auditing and monitoring using benchmarking costs for ongoing and completed works to assess
 value for money and compliance.
- Bidding support for contractors and consultants to prepare competitive bids aligned with sector-wide cost standards.

2. Contents of the Manual

2.1. Work items and coding

The work items covered in this manual are listed in Appendix 1. These represent the common categories of activities frequently encountered in road maintenance works across Kenya. Each work item has been structured to reflect standardised practices and operational realities in the sector.

The coding of work items follows the Road Management System (RMS) and is aligned with the classification in the Standard Specifications for Road and Bridge Construction (1986).

2.2. Cost configuration

Road works consist of a combination of individual work items that are aggregated into work packages. The total cost of any work package is structured in the formula shown in Figure 2-1 below which incorporates all direct and indirect cost elements.

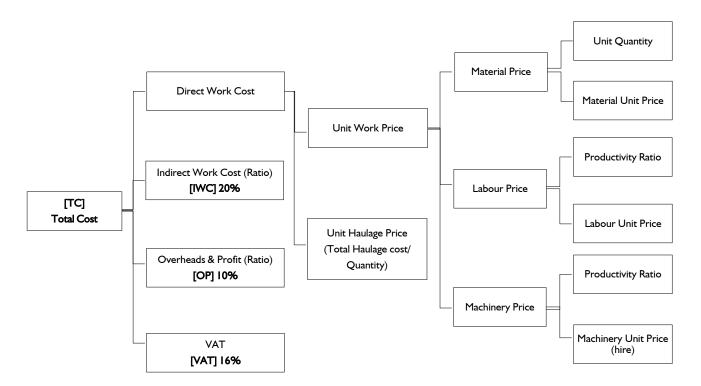


Figure 2-1: Cost configuration

$$TC = \sum (Q \times UP) \times (I + IWC) \times (I + OP) \times (I + VAT)$$

Where:

Q = Quantity of each work item

UP = Unit Price (combination of Unit Work Price and Unit Haulage Price)

IWC = Indirect Work Cost ratio

OP = Overheads and Profit ratio

VAT = Value Added Tax as per prevailing tax laws

Direct Work Costs represent the actual input costs required for the execution of each activity, including materials, labour, and equipment. These are computed as the product of the quantity and the unit price. Unit Price comprises the Unit Work Price (assuming all resources are on-site) and the Unit Haulage Price, which accounts for transportation.

Indirect Work Costs cover the administration, management, and logistical support required to execute the works and are applied as a percentage of Direct Work Costs.

Overheads and Profits are also expressed as a ratio of Direct Work Costs, while VAT is applied as per current statutory rates.

2.3. Price list and source

Unit prices for materials, labour, and machinery used in cost estimation are primarily drawn from official government price indices and are considered reflective of nationwide average market conditions. These are regularly reviewed and made publicly accessible. The key sources include:

- Material Prices: Sourced from the Kenya National Bureau of Statistics (KNBS).
- Labour Rates: Based on the Regulation of Wages (General) (Amendment) Order and The Labour Institutions Act under the Ministry of Labour.
- Machinery Hire Rates: Derived from the Equipment Hire Rate List issued by the Mechanical and Transport Division (MTD) under the Ministry.

In this 2025 CEM revision, unit rates were regionally disaggregated into ten (10) geographical zones to account for cost variations across the country.

Official prices are updated periodically, and ad-hoc adjustments may be made in response to significant market shifts such as inflation spikes, supply disruptions, or policy changes. In cases where official prices are outdated or unavailable, market surveys or comparable benchmarks may be used to derive provisional estimates. These are to be revised as soon as official data becomes available.

All prices and rate components are codified using the RMS coding system to ensure uniformity in cost estimation and project reporting. Details of current unit prices and their respective sources are provided in Appendix 2.

Selection of the Survey Areas

For the development of the 2025 Cost Estimation Manual (CEM), survey areas were strategically selected to ensure comprehensive national coverage and representation of diverse geographic, economic, and infrastructural conditions. A total of ten (10) regions were identified jointly by the Consultant and the Kenya Roads Board (KRB) team. These regions reflect Kenya's key road maintenance zones and were used to capture variations in material availability, labour costs, equipment access, terrain, and climatic conditions.

In total, seventy (70) towns and cities across the ten regions were surveyed. This broad and balanced selection provides a reliable data foundation for deriving regionalised unit rates, ensuring that the manual reflects actual market conditions and supports realistic and equitable budgeting.

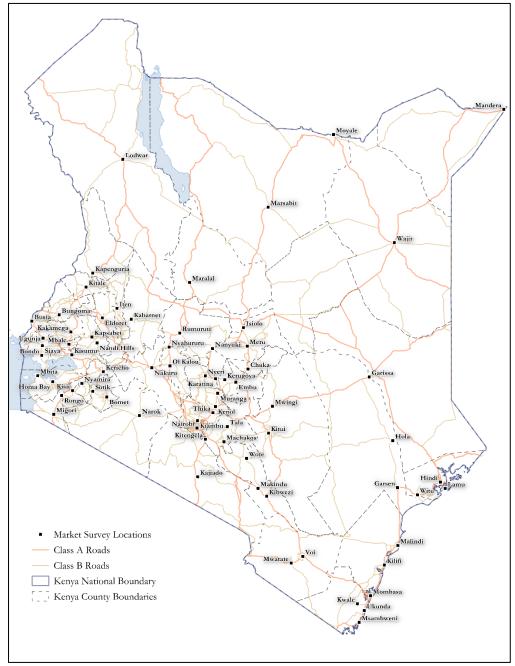


Figure 2-2: Market Survey Locations

Source map: Consultant

Survey Methods

To ensure the reliability and accuracy of the 2025 Cost Estimation Manual (CEM), both primary and secondary data collection methods were employed. The approach was designed to capture prevailing market conditions while incorporating official benchmarks for national consistency.

Primary Data Collection

In each of the selected cities/towns, information was gathered through visits to: wholesale suppliers, major hardware shops, warehouses, road contractors, items manufacturers etc.

Additionally, online market surveys were carried out using publicly available price lists. These were verified during field visits to ensure consistency with actual market prices.

Secondary Data Collection

Recognised official sources were used to supplement and validate the field data. These sources provided baseline rates to be used where market data was inconsistent, outdated, or unavailable.

Unit Price Analysis

Labour

Contractors were selected based on prior road agency project experience. Labour unit rates were primarily obtained from these contractors. However, where market rates were lower than the government-mandated minimums, the Regulation of Wages (General) (Amendment) Order, 2024 was applied to ensure compliance.

Priority	Survey Data Source	Target Trade
1.	Contractor	Road Construction
2.	Documented Labour Law	Building and Construction

Material

Suppliers were selected randomly, based on material availability and accessibility. Data collection was conducted through field visits, phone interviews, emails, internet research, and recommendations from contractors and Road Agencies.

The procedure to determine the unit price is as follows:

- I. Market survey prices were prioritised.
- 2. Prices were collected from at least three suppliers and averaged.
- 3. Outlier prices (too low or too high) were excluded from the average.
- 4. If the item was unavailable in the current market, the 2022 rate was adjusted and used.
- 5. Where the updated rate varied significantly from the 2022 value, all available data sources were reviewed, and the most reasonable figure was adopted.

Priority	Source of Data
1.	Market Survey
2.	Kenya National Bureau of Statistics (KNBS)
3.	Road Authorities e.g. KeNHA, KURA, KeRRA

Equipment

Suppliers of equipment hire services were identified through online research and recommendations from Road Agency regional offices and contractors. Market survey rates were prioritised, but official rates from the Mechanical and Transport Division (MTD) were used where necessary.

Priority	Source of Data
1.	Market Survey
2.	Mechanical and Transport Division (MTD)

2.4. Haulage cost

The location of a project site significantly influences the unit cost of work due to transportation expenses. Accordingly, haulage costs must be carefully estimated as they form a key component of the total cost.

In this manual, haulage costs are calculated using a standardized approach as outlined in Table 2-1, which considers the operating costs of transport vehicles (both dry hire and fuel), driver and turn boy wages, distance, and number of trips.

The total haulage cost is divided by the quantity of the material or equipment transported and added to the unit work price, forming the complete unit cost of the work item. Where a verifiable and current haulage quotation is available, it may be used in place of the manual's estimation formula.

Table 2-1: Estimation of Haulage Price

Type of Vehicle:	(specify)
Vehicle price per hour (or dry hire rate) = A	Ksh/hr
Fuel price per hour, $B = C/D*E$	Ksh/hr
Fuel cost per litre = C	Ksh/litre
Fuel consumption rate = D	km/litre
Average speed during transport = E	km/hr
Driver wage per hour, F = G/8hr	Ksh/hr
Wage per day = G	Ksh/day
Turn boy wage per hour, H = I/8hr	Ksh/hr
Wage per day = I	Ksh/day
Total price per hour of transport, $J = A+B+F+H$	Ksh/hr
Distance of transport (one way) = K	km
Frequency of transport (no. of round trip) = L	times
Distance of transport (by round trip), $M = 2*K$	km
Total Distance of transport, $N = L*M$	km
Total time of Transport, O = N/E	hr
Total Haulage Price, $P = J*O$	Ksh

2.5. Unit quantity and productivity

To compute accurate cost estimates, unit quantities and productivity rates for materials, labour, and machinery must be clearly defined:

- Unit quantity refers to the amount of material required per unit of work.
- Labour productivity is the amount of labour effort (e.g., person-hours) needed per unit of work.
- Machinery productivity is the operational time (e.g., machine-hours or days) required per unit of work.

The sources used to determine these quantities and productivity benchmarks include:

- The Standard Specifications for Road and Bridge Construction (1986) by the Ministry of Transport and Communications;
- Official standard drawings; and,
- Average rates obtained from site surveys and past engineering experience, including technical input from IICA.

2.6.Indirect work costs

Indirect work costs represent expenses that are not directly attributable to specific work items but are essential to project execution. These include:

- Human Resource Management costs (recruitment, welfare, insurance, transport, uniforms);
- Site staff allowances;
- Site-level management and administration (office setup, utilities, communication);
- Implementation of occupational safety and health measures; and,
- Social charges (local taxes, public fees, staff welfare costs).

These costs are incorporated as a ratio of direct work costs in the cost configuration model.

2.7. Overheads and Profit

Overheads and profit reflect costs incurred at the organizational level, as well as the contractor's expected return. These include:

- Head office salaries and allowances;
- Corporate administration and support services;
- Company-level social charges (insurance, taxes, and staff welfare);
- Research, development, and innovation;
- Marketing and publicity activities;
- Depreciation of company assets and facilities; and,

Profit margin (bonuses, shareholder dividends, and retained earnings).

Given the variability and complexity in estimating these figures precisely, a standardised ratio to the total direct work cost is applied to account for these elements in the overall cost estimation.

2.8. Revision Highlights

2011

- 1. Developed and published using Japanese productivity rates for labour, machinery and materials multiplied by a factor.
- 2. Unit rates used are for only two regions i.e. Nairobi, Mombasa and Kisumu as one region and "all other areas" as the other.
- 3. Unit prices were obtained from the Kenyan market.

2017

- 1. Update of Unit prices for Nairobi, Mombasa and Kisumu and All other areas.
- 2. Update of quantities for the following work items:
 - Gabion Installation; and,
 - Pothole Repair.
- 3. Miscellaneous costs are adjusted as follows:
 - 20% for Concrete works, Structural Works and complicated street furniture works reduced to 10%; and,
 - 10% for Clearing, cleaning, earthwork, base and surfacing works and simple street furniture works reduced to 5%.

2019

- 1. Update of unit prices for Nairobi, Mombasa and Kisumu.
- 2. Update of unit rate calculation tables for the following:
 - Labour-based works: Ditch cleaning (Manual) and culvert cleaning;
 - On-carriageway works including pothole repair, headwall repair, re-gravelling and road marking; and,
 - Cement/ lime mixing.
- 3. Addition of guardrail repair.
- 4. Indirect costs were reduced from 30% to 20%.

2022

- 1. Update of unit prices collected from eight (8) regions (19 towns and 3 cities) i.e. Nairobi/ Central, Coast, Nyanza/Western, North Rift, South Rift, Upper Eastern, Lower Eastern and North Eastern.
- 2. Update of productivity rates for the following equipment:
 - Water tanker;
 - Motor grader; and,
 - Pneumatic roller.

2025

1. Update of unit prices collected from ten (10) regions (5 cities and 65 towns) i.e. Nairobi, Central, Coast, Nyanza, Western, North Rift, South Rift, Upper Eastern, Lower Eastern and North Eastern.

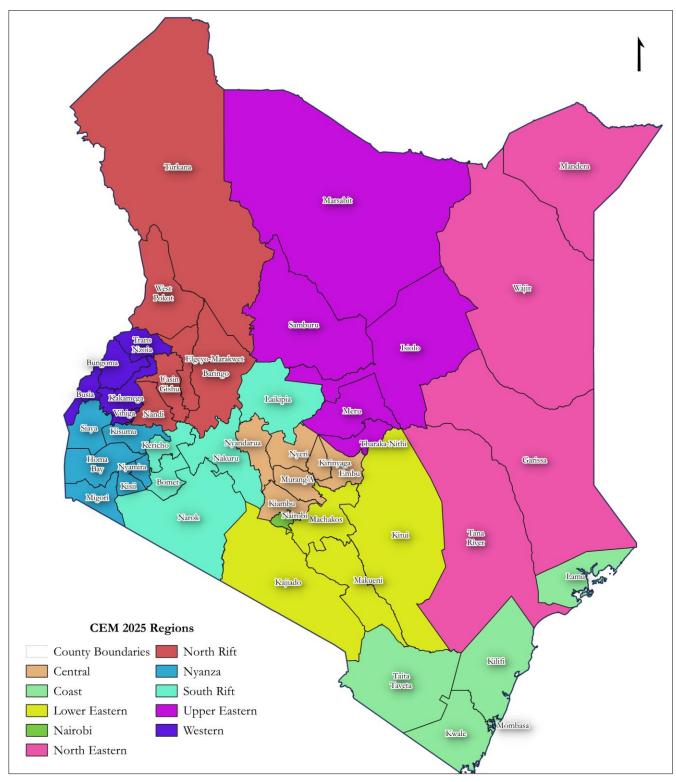


Figure 2-3 CEM 2025 Regions

Source: Consultant

3. Unit Rates List

No	Work Category	Code	Work Item	Unit	Unit Price	Unit Price (indirect cost, overheads & profit included)
4. Site	Clearance and T	opsoil Stripping	g			
ı		04.50.001	Mechanical mowing	m2	9.30	12.30
2		04.50.002	Grass cutting (manual)	m2	4.10	5.40
3		04.50.003	Heavy bush clearing	m2	19.70	26.00
4		04.50.004	Light bush clearing	m2	10.90	14.40
5	Bush Clearing	04.50.005	Pruning of tree branches	m2	116.00	153.10
6		04.50.006	Tree cutting and stump removal (200 -450 mm)	No	242.00	319.40
7		04.50.007	Tree cutting and stump removal (>450 mm)	No	2175.00	2871.00
8		04.50.008	Clearing obstructions (mechanical)	m2	40.00	52.80
9		04.50.008a	Clearing obstructions (manual)	m3	290.00	382.80
10		04.50.009	Stripping and grubbing (mechanical)	m2	113.00	149.20
П		04.50.009a	Stripping and grubbing (manual)	m2	197.00	260.00
12	Site Clearing and Backfill	04.60.001	Clearing trees, hedges, bushes, vegetation and deleterious materials (mechanical)	m2	87.00	114.80
13		04.60.001a	Clearing trees, hedges, bushes, vegetation and deleterious materials (manual)	m2	91.00	120.10
14	Concrete Demolition	04.50.010	Excavate remove & disposal of concrete structures	m3	595.00	785.40
15	Top Soil Stripping	04.80.002	Removal of overburden	m3	290.00	382.80
16	Pipe Culvert	04.60.005	Removal of cracked small pipe culverts below 600mm	m	393.00	518.80
17	Removal	04.60.005a	Removal of cracked large pipe culverts above 600mm	m	591.00	780.10
5. Ear	th Works					
18		05.50.006	Fill in soft material and compact	m3	550.00	726.00
19	- Material Filling	05.50.006a	Fill in soft material and compact (soil purchased)	m3	1267.00	1672.00
20		05.50.007	Fill in hard material and compact	m3	655.00	865.00
21		05.50.007a	Fill in hard material and compact (soil purchased)	m3	1445.00	1907.00
22		05.50.008	Cut to spoil in soft	m3	558.00	737.00
23	Material	05.50.008a	Cut to spoil in soft (mechanical)	m3	238.00	314.00
24	Cutting	05.50.009	Cut to spoil in hard	m3	1088.00	1436.00
25		05.50.009a	Cut to spoil in hard (mechanical)	m3	476.00	628.00

No	Work Category	Code	Work Item	Unit	Unit Price	Unit Price (indirect cost, overheads & profit included)
26	Concrete	05.50.012	Rock fill to swamp	m3	3156.00	4166.00
27	Demolition	05.50.125	Rock fill to embankment construction	m3	3405.00	4495.00
28	Planting	05.50.014	Grassing	m2	609.00	804.00
29		05.60.012	Compaction of subgrade in cut	m2	42.00	55.00
30		05.60.014	Compaction of subgrade in fill	m3	2516.00	3321.00
31	Pipe Culvert	05.60.016	Compaction of original ground level	m3	47.00	62.00
31a	Replacement	05.60.016a	Compaction of the 300 mm below formation level in cutting to 100% MDD (AASHTO T99)	m3	1646.00	2173.00
7. Exc	avation and Filling	for Structure				
32		07.50.001	Excavate for structure in soft material (manual)	m3	558.00	737.00
33	Material Excavation for	07.50.001a	Excavate for structure in soft material (mechanical)	m3	238.00	314.00
34	Structures	07.50.002	Excavate for structure in hard material (manual)	m3	1088.00	1436.00
35		07.50.002a	Excavate for structure in hard material (mechanical)	m3	476.00	628.00
36	Gabion	07.70.004	Gabion Installation	m2	425.00	561.00
37	Gabion	07.70.005	Rock fill to Gabions	m3	2791.00	3684.00
38	Stone Pitching	07.70.001	Stone pitching	m2	1768.00	2334.00
8. Cul	verts and Drainag	ge Works				
39	Ditab Classins	08.50.002a	Ditch cleaning - mechanical	m	32.00	42.00
40	Ditch Cleaning	08.50.002	Ditch cleaning - manual	m	19.40	26.00
41		08.60.002	Small culvert cleaning-partially blocked-below 450mm	m	467.00	616.00
42		08.60.003	Medium culvert cleaning-partially blocked-600mm	m	356.00	470.00
43		08.60.004	Large culvert cleaning-partially blocked-900 mm and above	m	246.00	325.00
44		08.50.025	Manhole cleaning	No	832.00	1098.00
45	Culvert	08.50.016	Gulley pot cleaning	No	162.00	214.00
46	Cleaning	08.50.009	Covered (slotted) lined drain cleaning	m	98.00	129.00
47		08.50.005a	Ditch/mitre drain excavation in soft (mechanical)	m3	277.00	366.00
48		08.50.005	Ditch/mitre drain excavation in soft (manual)	m3	323.00	426.00
49		08.50.005Ь	Ditch/mitre drain excavation in hard (mechanical)	m3	489.00	645.00

No	Work Category	Code	Work Item	Unit	Unit Price	Unit Price (indirect cost, overheads & profit included)	
50		08.50.005c	Ditch/mitre drain excavation in hard (manual)	m3	1689.00	2229.00	
51		08.60.021	Culvert installation-300mm with surround	m	6020.00	7946.00	
52		08.60.020	Culvert installation-300mm without surround	m	2312.00	3052.00	
53		08.60.023	Culvert installation-450mm with surround	m	8219.00	10849.00	
54		08.60.022	Culvert installation-450mm without surround	m	2959.00	3906.00	
55		08.60.025	Culvert installation-600mm with surround	m	12650.00	16698.00	
56	Pipe Culvert Installation	08.60.024	Culvert installation-600mm without surround	m	3743.00	4941.00	
57		08.60.027	Culvert installation-900mm with surround	m	20464.00	27012.00	
58		08.60.026	Culvert installation-900mm without surround	m	5840.00	7709.00	
59		08.60.028	Culvert installation-I 200mm with surround	m	33865.00	44702.00	
60		08.60.029	Culvert installation-1200mm without surround	m	10614.00	14010.00	
61		08.60.030	Excavate in soft material for culverts	m3	323.00	426.00	
62		08.60.031	Excavate in hard material for culverts	m3	1689.00	2229.00	
63		08.60.019	Headwall construction for 450mm pipe culvert	No	27769.50	36656.00	
64	Headwall	08.60.019a	Headwall construction for 600mm pipe culvert	No	32381.30	42743.00	
65	Construction	08.60.019Ь	Headwall construction for 900mm pipe culvert	No	42251.69	55772.00	
66		08.60.019c	Headwall construction for 1200mm pipe culvert	No	55902.41	73791.00	
67	Manhole	08.50.024	Manhole construction less than 1 m	No	27753.00	36634.00	
68	installation	08.50.024a	Manhole construction more than Im	No	47798.00	63093.00	
69	Gulley Pot installation	08.50.015	Gulley pot construction	No	10658.00	14069.00	
70		08.50.032	Lay drain lining with concrete	m2	2082.00	2748.00	
71		08.50.022a	Laying of dressed stones	m2	2205.00	2911.00	
72	Drain Lining	08.50.022	Laying of side slabs	m2	2974.00	3926.00	
73		08.70.036	Laying of 300mm invert block drain	m	2377.00	3138.00	
74		08.70.037	Laying of 750mm invert block drain	m	1840.00	2429.00	
9. Pas	9. Passage of Traffic						

No	Work Category	Code	Work Item	Unit	Unit Price	Unit Price (indirect cost, overheads & profit included)		
75		09.50.004	Traffic Control	Day	2093.00	2763.00		
76	Traffic Control	09.50.005	Watchman	No	1685.00	2224.00		
77		09.50.006	Watering	m2	13.00	17.00		
10. Grading and Gravelling Works								
78		10.50.001	Heavy grading without watering or compaction	m2	5.80	7.70		
79	Grading	10.50.002	Heavy grading with watering and compaction		10.40	13.70		
80		10.50.003	Light grading	m2	4.70	6.20		
81		10.50.004	Reshaping	m2	16.30	21.50		
82		10.50.005	Dragging	m2	16.30	21.50		
83	Gravelling	10.60.001	Regravelling	m3	2690.00	3550.80		
84	Gravening	10.60.001a	Regravelling without watering	m3	2674.00	3529.70		
II. Pa	ved Roads - Shou	lder Maintenan	ce and Repairs					
85	Shoulder	11.50.001	Shoulder grading	m2	32.00	42.00		
86	Rebuilding	11.50.002	Shoulder repairing	m2	32.00	42.00		
87	Shoulder	11.50.003	Shoulder gravelling with natural gravel	m3	2720.00	3590.00		
88	Gravelling	11.50.003a	Shoulder gravelling with quarry waste	m3	2742.00	3619.00		
12. Na	atural Material Ba	se and Subbase						
89	Pavement Removal	12.70.001	Scarify existing pavement to form subbase	m3	992.00	1309.00		
90		12.50.001	Handpacked stone paving	m3	5221.00	6892.00		
91	Subbase/Base	12.50.002	Provide, place and compact quarry waste	m3	6159.00	8130.00		
92	Rebuilding	12.50.003	Provide, place, spread and compact natural gravel	m3	2718.00	3588.00		
13. Gr	raded Crushed Sto	one Base and S	ubbase					
93	Graded	13.50.001	Graded Crushed Stone for subbase	m3	3019.00	3985.00		
94	Crushed Stone	13.60.001	Graded Crushed Stone for base	m3	3019.00	3985.00		
14. Ce	14. Cement and Lime Treated Subgrade, Subbase and Base							
95		14.50.001	Cement stabilization	m3	2804.00	3701.00		
96	C	14.50.002	Lime stabilization	m3	4419.00	5833.00		
97	Cement/Lime Stabilization	14.50.003	Cement/lime mixing	m3	70.00	92.00		
98	Stabilization	14.50.004	Curing and protection of treated layers	m2	66.50	88.00		
15. Bituminous Surface Treatment & Surface Dressing								

No	Work Category	Code	Work Item	Unit	Unit Price	Unit Price (indirect cost, overheads & profit included)
99	Prime Coat	15.50.002	Prime Coat (MC-30 cutback bitumen)	litre	191.00	252.00
100	Tack Coat	15.50.003	Tack Coat (grade bitumen cutback)	litre	216.00	285.00
101	rack Coat	15.50.003a	Tack Coat (bitumen emulsion)		195.00	257.00
102		15.70.001	Seal coat	litre	293.00	387.00
103		15.60.002	Provide and roll 3/6 mm precoated chipping	m3	6202.00	8187.00
104	Surface Dressing	15.60.003	Provide and roll 6/10 mm precoated chipping	m3	6133.00	8096.00
105	Dressing	15.60.004	Provide and roll 10/14 mm precoated chipping	m3	6431.00	8489.00
106		15.60.005	Provide and roll 14/20 mm precoated chipping	m3	6580.00	8686.00
16. Bi	tuminous Mixes					
107a		16.50.001a	Pothole Cutting and Cleaning	m3	1792.00	2365.00
107		16.50.001	Pothole patching - hot mix	m3	31765.00	41930.00
108		16.50.002	Pothole patching - cold mix	m3	31653.00	41782.00
109	Pavement	16.50.004	Crack sealing	m	244.00	322.00
110	Repairing	16.60.001	Asphalt concrete for surfacing - hot mix.	m3	32417.00	42790.00
111		16.70.001	Base repair - Dense Bitumen Macadam (DBM)	m3	29677.00	39174.00
112	Milling and	16.80.010	Milling the existing bituminous layer to spoil	m3	3410.00	4501.00
113	Paving	16.80.015	Milling the existing bituminous layer for reuse	m3	12975.00	17127.00
17. Co	oncrete Works					
114		17.60.001	Concrete work (class 15/20)	m3	13152.00	17361.00
115	Concrete Work	17.60.002	Concrete work (class 20/20)	m3	14443.00	19065.00
116	YVOIK	17.60.002a	Concrete work (class 25/20)	m3	16047.00	21182.00
117	Earmoutent	17.60.003	Vertical formwork class F2 finish	m2	1312.00	1732.00
118	Formwork	17.60.004	Horizontal formwork class F2 finish	m2	1227.00	1620.00
119	Poinforcement	17.80.004	Reinforcement work (below 16mm)	ton	134706.00	177812.00
120	Reinforcement	17.80.005	Reinforcement work (above 16mm)	ton	142405.00	187975.00
20. Road Furniture Repair and Maintenance						
121	Boundary	20.50.001	Road reserve boundary posts	No	2589.00	3417.00
122	posts	20.50.004	Edge marker posts	No	1694.00	2236.00
123		20.50.007	Roads markings - white paint	m2	1463.00	1931.00
124	Road Marking	20.70.011	Road markings - white thermoplastic material	m2	3058.00	4037.00

No	Work Category	Code	Work Item	Unit	Unit Price	Unit Price (indirect cost, overheads & profit included)
124a		20.70.011a	Road markings on surface dressed pavement- white thermoplastic material	m2	3399.00	4487.00
125		20.50.006	Road markings - yellow paint	m2	1463.00	1931.00
126		20.70.010	Road markings - yellow thermoplastic material	m2	3255.00	4297.00
126a		20.70.010a	Road markings on surface dressed pavement- yellow thermoplastic material	m2	3616.00	4773.00
127		20.50.107	Road marking black paint	m2	1475.00	1947.00
128		20.70.002	Warning signs	No	23134.00	30537.00
129	Road Sign	20.70.005	Priority, prohibitory or mandatory signs	No	23134.00	30537.00
130	Erection	20.70.004	Standard informatory signs	No	27488.00	36284.00
131		20.70.006	Non-standard informatory signs	No	38428.00	50725.00
132	Kerb Installation 20.50.012 Kerbs		m	1779.00	2348.00	
133	Kilometre marker post 20.50.013 Kilometre marker posts Installation		No	12272.00	16199.00	
134	Bollard	20.50.017	Concrete bollards	No	3027.00	3996.00
135	Installation	20.50.021	Steel bollards	No	1908.00	2519.00
136	Reflective Stud Installation Reflective studs		Reflective studs	No	883.00	1166.00
137	Microtunneling	20.60.002	Microtunneling for a 150mm diameter PVC (polyvinyl chloride) duct	m	67986.00	89742.00
138		20.60.002a	Horizontal drilling	m	24871.00	32830.00
139		20.60.017	Street lighting pole (7.6m)	No	57780.00	76270.00
140	Street light	20.60.018	Street lighting pole (10m)	No	120621.00	159220.00
141	Installation	20.60.016	Street lighting control panel	No	29631.00	39113.00
142		20.60.315	Electric cable	m	2794.00	3688.00
143		20.70.023a	Guardrail Repair Level I	piece (4m)	7302.20	9639.00
144	Guardrail Repair	20.70.023Ь	Guardrail Repair Level 2	piece (4m)	8081.37	10667.00
145	-	20.70.023c	Guardrail Repair Level 3	piece (4m)	48432.48	63931.00

APPENDICES

Appendix I – Work Items

Appendix 1: Work Items and Coding

No	Work Category	Code	Work Item Name	Unit	Description			
4. Sit	4. Site Clearance and Topsoil Stripping							
I		04.50.001	Mechanical mowing	m³	Cut grass by machine along the side of the road or on slopes.			
2		04.50.002	Grass cutting (manual)	m³	Cut grass manually along the side of the road or on slopes.			
3		04.50.003	Heavy bush clearing	m³	Cut, remove and dispose bushes along the side of the road, slopes or alongside ditches.			
4		04.50.004	Light bush clearing	m ³	Cut grass by hand from shoulders, slopes, inlet ditches, and side ditches including back slopes, turnouts and culvert outlet.			
5	Bush Clearing	04.50.005	Pruning of tree branches	m³	Cut, remove and dispose branches of trees along the side of the road, slopes or alongside ditches.			
6		04.50.006	Tree cutting and stump removal (200 -450 mm)	No	Cut, remove and dispose whole trees of 200 - 450mm in girth including their stumps along the side of the road, slopes or alongside ditches.			
7		04.50.007	Tree cutting and stump removal (>450 mm)	No	Cut, remove and dispose whole trees of above 450mm in girth including their stumps along the side of the road, slopes or alongside ditches.			
8	Site Clearing and Backfill	04.50.008	Clearing obstructions (mechanical)	m³	Mechanically clear any obstruction including boulders and debris out of road reserve.			
9		04.50.008a	Clearing obstructions (manual)	m³	Manually clear any obstruction including boulders and debris out of road reserve.			
10		04.50.009	Stripping and grubbing (mechanical)	m³	Clear site on road reserve mechanically by stripping and grubbing roots.			
П		04.50.009a	Stripping and grubbing (manual)	m³	Clear site on road reserve manually by stripping and grubbing roots.			

No	Work Category	Code	Work Item Name	Unit	Description
12		04.60.001	Clearing trees, hedges, bushes, vegetation and deleterious materials (mechanical)	m³	Clear site on road reserve mechanically by removal of trees, hedges, bushes, vegetation and other deleterious materials.
13		04.60.001a	Clearing trees, hedges, bushes, vegetation and deleterious materials (manual)	m³	Clear site on road reserve manually by removal of trees, hedges, bushes, vegetation and other deleterious materials.
14	Concrete Demolition	04.50.010	Excavate remove & disposal of concrete structures	m³	Demolish reinforced or mass concrete structures and cart to spoil or stockpile for re-use.
15	Top Soil Stripping	04.80.002	Removal of overburden	m³	Remove topsoil to a maximum depth of 200mm.
16	Pipe Culvert	04.60.005	Removal of cracked small pipe culverts below 600mm	m	Excavate, remove and dispose cracked pipe culverts below 600mm in diameter.
17	Removal	04.60.005a	Removal of cracked large pipe culverts above 600mm	m	Excavate, remove and dispose cracked pipe culverts above 600mm in diameter.
5. Ea	arth Works				
18		05.50.006	Fill in soft material and compact	m³	Provide, place and compact soft patching material to surface defects or gravel road. It is assumed that soil to be filled is on the site or provided from cut area.
19	Material Filling	05.50.006a	Fill in soft material and compact (soil purchased)	m³	Provide, place and compact soft purchased patching material to surface defects or gravel road.
20		05.50.007	Fill in hard material and compact	m³	Provide, place and compact hard patching material to surface defects or gravel road. It is assumed that soil to be filled is on the site or provided from cut area.
21		05.50.007a	Fill in hard material and	m³	Provide, place and compact hard purchased patching material to surface defects or gravel road.

No	Work Category	Code	Work Item Name	Unit	Description		
	,		compact (soil purchased)				
22		05.50.008	Cut to spoil in soft	m³	Cut manually soft material to spoil		
23	Material	05.50.008a	Cut to spoil in soft (mechanical)	m³	Cut mechanically soft material to spoil		
24	Cutting	05.50.009	Cut to spoil in hard	m³	Cut manually hard material to spoil		
25		05.50.009a	Cut to spoil in hard (mechanical)	m³	Cut mechanically hard material to spoil		
26	Rock filling	05.50.012	Rock fill to swamp	m³	Manually provide and place rock fill to swamp		
27		05.50.125	Rock fill to embankment construction	m³	Manually provide and place rock fill to construct embankment.		
28	Planting	05.50.014	Grassing	m³	Plant grass on the slope and inverts of ditches to reduce scour effects, or on slopes to reduce soil erosion and to improve stability.		
29		05.60.012	Compaction of subgrade in cut	m³	Trim and compact.		
30		05.60.014	Compaction of subgrade in fill	m³	Compaction of subgrade in fill.		
31	Pipe Culvert Replacemen	05.60.016	Compaction of original ground level	m³	Compact the top 150 mm layer of existing ground below fills and cuts to 95% MDD (AASHTO T99)		
31 a	t	05.60.016a	Compaction of the 300 mm below formation level in cutting to 100% MDD (AASHTO T99)	m³	Compaction of the top 300mm below formation level in cuts and fills (subgrade) to 100% MDD		
7. Excavation and Filling for Structure							
32	Material Excavation	07.50.001	Excavate for structure in soft material (manual)	m³	Excavate manually soft material for structures.		
33	for Structures	07.50.001a	Excavate for structure in soft material (mechanical)	m³	Excavate mechanically soft material for structures.		

No	Work Category	Code	Work Item Name	Unit	Description
34	,	07.50.002	Excavate for structure in hard material (manual)	m³	Excavate manually in hard material for structures.
35		07.50.002a	Excavate for structure in hard material (mechanical)	m³	Excavate mechanically in hard material for structures.
36	Gabion	07.70.004	Gabion Installation	m³	Provide and place Macaferri or equivalent gabion boxes (2m * Im * Im).
37		07.70.005	Rock fill to Gabions	m³	Provide and place rock fill to gabions.
38	Stone Pitching	07.70.001	Stone pitching	m³	Provide stone pitching including grouting of ratio 1:4 cement to mortar.
8. C	ulverts and Dra	ainage Works			
39	Ditch	08.50.002a	Ditch cleaning - mechanical	m	Mechanically desilt, shape inlets outfalls, side drains to free flow conditions
40	Cleaning	08.50.002	Ditch cleaning - manual	m	Manually desilt, shape inlets outfalls, side drains to free flow conditions.
41		08.60.002	Small culvert cleaning-partially blocked-below 450mm	m	Clean culverts of below 450mm in diameter to free flow conditions
42		08.60.003	Medium culvert cleaning-partially blocked-600mm	m	Clean culverts of 600mm in diameter to free flow conditions
43		08.60.004	Large culvert cleaning-partially blocked-900 mm and above	m	Clean culverts of 900mm and above in diameter to free flow conditions
44	Culvert Cleaning	08.50.025	Manhole cleaning	No	Remove all silt and debris and wash out manhole to free flow conditions.
45		08.50.016	Gulley pot cleaning	No	Clean siltation and debris from gulley pot to good impoundment conditions.
46		08.50.009	Covered (slotted) lined drain cleaning	m	Remove all silt and debris and wash out covered lined drain to free flow conditions
47		08.50.005a	Ditch/mitre drain excavation in soft (mechanical)	m³	Excavate mechanically for inlet, outfall, mitre and catchwater drains in soft material

No	Work Category	Code	Work Item Name	Unit	Description
48	<u> </u>	08.50.005	Ditch/mitre drain excavation in soft (manual)	m³	Excavate manually for inlet, outfall, mitre and catchwater drains in soft material
49		08.50.005Ь	Ditch/mitre drain excavation in hard (mechanical)	m³	Excavate mechanically in hard material for inlet, outfall, mitre and catchwater drains.
50		08.50.005c	Ditch/mitre drain excavation in hard (manual)	m³	Excavate manually in hard material for inlet, outfall, mitre and catchwater drains
51		08.60.021	Culvert installation- 300mm with surround	m	Provide, lay and joint pipe culvert of 300mm in diameter with surround
52		08.60.020	Culvert installation- 300mm without surround	m	Provide, lay and joint unhounched pipe culvert of 300mm in diameter without surround
53		08.60.023	Culvert installation- 450mm with surround	m	Provide, lay and joint pipe culvert of 450mm in diameter with surround.
54		08.60.022	Culvert installation- 450mm without surround	m	Provide, lay and joint pipe culvert of 450mm in diameter without surround.
55	Pipe Culvert Installation	08.60.025	Culvert installation- 600mm with surround	m	Provide, lay and joint pipe culvert of 600mm in diameter with surround
56		08.60.024	Culvert installation- 600mm without surround	m	Provide, lay and joint pipe culvert of 600mm in diameter without surround
57		08.60.027	Culvert installation- 900mm with surround	m	Provide, lay and joint pipe culvert of 900mm in diameter with surround.
58		08.60.026	Culvert installation- 900mm without surround	m	Provide, lay and joint pipe culvert of 900mm in diameter without surround
59		08.60.028	Culvert installation- I 200mm with surround	m	Provide, lay and joint pipe culvert of I 200mm in diameter with surround

No	Work Category	Code	Work Item Name	Unit	Description
60		08.60.029	Culvert installation- 1200mm without surround	m	Provide, lay and joint culvert of 1200mm in diameter without surround
61		08.60.030	Excavate in soft material for culverts	m³	Excavation manually in soft material for culvert in any size.
62		08.60.031	Excavate in hard material for culverts	m³	Excavation manually in hard material for culvert in any size.
63		08.60.019	Headwall construction for 450mm pipe culvert	No	Reconstruct or repair damaged headwall (wingwall and apron) for 450mm pipe culvert to prevent the collapse and the potential slippage of the material and pavement above the culvert.
64	Headwall Constructio	08.60.019a	Headwall construction for 600mm pipe culvert	No	Reconstruct or repair damaged headwall (wingwall and apron) for 600mm pipe culvert to prevent the collapse and the potential slip of the material and pavement above the culvert.
65	n	08.60.019Ь	Headwall construction for 900mm pipe culvert	No	Reconstruct or repair damaged headwall (wingwall and apron) for 900mm pipe culvert to prevent the collapse and the potential slip of the material and pavement above the culvert.
66		08.60.019c	Headwall construction for I 200mm pipe culvert	No	Reconstruct or repair damaged headwall (wingwall and apron) for 1200mm pipe culvert to prevent the collapse and the potential slip of the material and pavement above the culvert.
67	Manhole	08.50.024	Manhole construction less than I m	No	Install new small manhole of less than Im in depth (900-1200mm in inner diameter)
68	installation	08.50.024a	Manhole construction more than 1 m	No	Install new large manhole of more than Im in depth (900-1200mm in inner diameter)
69	Gulley Pot installation	08.50.015	Gulley pot construction	No	Provide and place gulley pots including grating (H=900mm) for inlet structures as directed by the Engineer.

No	Work Category	Code Work Item Name		Unit	Description
70		08.50.032	Lay drain lining with concrete	m³	Place concrete lining to the slopes and invert of the ditch to prevent the scour.
71		08.50.022a	Laying of dressed stones	m³	Place dressed stone lining to the slopes and invert of the ditch to prevent the scour.
72	Drain Lining	08.50.022	Laying of side slabs	m³	Place side slab lining to the slopes and invert of the ditch to prevent the scour.
73		08.70.036	Laying of 300mm invert block drain	m	Provide, lay and joint invert block drain of 300mm in diameter
74		08.70.037	Laying of 750mm invert block drain	m	Provide, lay and joint invert block drain of 750mm in width
9. Pa	ssage of Traffic	}			
75	T (f)	09.50.004	Traffic Control	Day	Place warning signs, barriers and cones around the working lane on the carriageway and guide the passage of traffic through the works
76	Traffic Control	09.50.005	Watchman	No	Provide watchman for all round surveillance.
77		09.50.006	Watering	m³	Sprinkle water to control dust for passage of traffic through the works or compaction at earth works
10. 0	Grading and Gra	avelling Works	3		
78		10.50.001	Heavy grading without watering or compaction	m³	Trim with Motor Grader or heavy towed grader existing carriageway surface to camber, including slopes and ditches without providing watering and compaction
79	Grading	10.50.002	Heavy grading with watering and compaction	m³	Trim with Motor Grader or heavy towed grader existing carriageway surface to camber, including slopes and ditches providing watering and compaction
80		10.50.003	Light grading	m³	Trim with motor grader existing carriageway to camber, including slopes and ditches.
81		10.50.004	Reshaping	m³	Restore manually the camber on earth or gravel roads by returning

No	Work Category	Code	Work Item Name	Unit	Description
					material from road sides and shoulder toward road centre.
82		10.50.005	Dragging	m³	Remove manually loose material from the surface to delay the formation of corrugations
83	Complian	10.60.001	Regravelling	m³	Prepare for road formation and provide, place spread, shape and compact with watering gravel of not less than CBR 20%
84	Gravelling	10.60.001a	Regravelling without watering	m³	Prepare for road formation and provide, place spread, shape and compact without watering gravel of not less than CBR 20%
11. F	Paved Roads - S	Shoulder Maint	enance and Repairs		
85	Shoulder Rebuilding	11.50.001	Shoulder grading	m³	Prepare surface of existing shoulders, accesses and bus bays, including benching where necessary, water process and compact
86		11.50.002	Shoulder repairing	m³	Prepare surface of existing shoulders, accesses and bus bays, water process and compact
87	Shoulder	11.50.003	Shoulder gravelling with natural gravel	m³	Provide, place, spread, shape and compact 150mm of natural gravel of CBR 30% to shoulders, accesses and bus bays
88	Gravelling	11.50.003a	Shoulder gravelling with quarry waste	m³	Provide, place and compact quarry waste material to shoulders, accesses and bus bays
12.1	Natural Materia	l Base and Sub	base		
89	Pavement Removal	12.70.001	Scarify existing pavement to form subbase	m³	Break or scarify mechanically the existing pavement layer, and compact.
90		12.50.001	Handpacked stone paving	m³	Provide, lay, and compact hand packed stone material including filling of voids with stone dust
91	Subbase/Bas e Rebuilding	12.50.002	Provide, place and compact quarry waste	m³	Provide, spread, shape and compact approved quarry waste of CBR 30% and above for 5cm in thickness.
92		12.50.003	Provide, place, spread and	m³	Provide, spread, shape and compact approved natural gravel

No	Work Category	Code	Work Item Name	Unit	Description
			compact natural gravel		of CBR 30% and above for 15cm in thickness.
13. 0	Graded Crushe	d Stone Base a	and Subbase		
93	Graded Crushed Stone	13.50.001	Graded Crushed Stone for subbase	m³	Provide, place and spread approved graded crushed stone for subbase.
94			Graded Crushed Stone for base	m ³	Provide, place and spread approved graded crushed stone for base.
14. 0	Cement and Lir	me Treated Su	bgrade, Subbase and	Base	
95		14.50.001	Cement stabilization	m³	Provide, spread cement on natural gravel or graded crushed stone
96	Cement/Li	14.50.002	Lime stabilization	m³	Provide, spread lime on natural gravel or graded crushed stone
97	me Stabilization	14.50.003	Cement/lime mixing	m ³	Mixing in cement/lime into natural gravel or graded crushed stone
98		14.50.004	Curing and protection of treated layers	m³	Cure and protect layers treated with cement or lime stabilizers
15. E	Bituminous Surf	face Treatmen	nt & Surface Dressing		
99	Prime Coat	15.50.002	Prime Coat (MC- 30 cutback bitumen)	litre	Prepare surface of carriageway, bus bays and repair areas, provide and spray MC-30 cutback bitumen at a rate of 0.8-1.2 litre/m³ as prime coat
10 0	Tack Coat	15.50.003	Tack Coat (grade bitumen cutback)	litre	Prepare surface of carriageway and bus bays, provide and spray 80/100 penetration grade bitumen cut back using 5-15% kerosene as tack coat for asphalt concrete wearing course at a spray rate of 0.5-0.7 litre/m ³
10 1		15.50.003a	Tack Coat (bitumen emulsion)	litre	Prepare surface of repair areas provide and spray K1-60 bitumen emulsion as tack coat or seal to repair areas at a spray rate of 0.8-1.0 litre/m ³
10	15 /0 00		Seal coat litre		Cover a large worn surface area with aggregate distributed over spread bitumen to seal cracks and to recover adequate surface texture

No	Work Category	Code	Work Item Name	Unit	Description
10		15.60.002	Provide and roll 3/6 mm precoated chipping	m ³	Treat worn surface with graded aggregates of 3 to 6mm precoated with bitumen to recover adequate surface texture
10 4		15.60.003	Provide and roll 6/10 mm precoated chipping	m ³	Treat worn surface with graded aggregates of 6 to 10mm precoated with bitumen to recover adequate surface texture
10 5		15.60.004	Provide and roll 10/14 mm precoated chipping	m ³	Treat worn surface with graded aggregates of 10 to 14mm precoated with bitumen to recover adequate surface texture
10 6		15.60.005	Provide and roll 14/20 mm precoated chipping	m ³	Treat worn surface with graded aggregates of 14 to 20mm precoated with bitumen to recover adequate surface texture
16. E	Bituminous Mix	es			
10 7a		16.50.001a	Pothole Cutting and Cleaning	m³	Trim, cut and clean failed bituminous surface
10 7		16.50.001	Pothole patching - hot mix	m³	Provide, place and compact asphaltic concrete to repair areas and for regulation to carriageway
10 8	Pavement	16.50.002	Pothole patching - cold mix	m³	Repair defects on bituminous surface by cold bituminous mixture
10 9	Repairing	16.50.004	Crack sealing	m	Repair transverse or longitudinal cracking on surface dressed or asphalt concrete
11 0		16.60.001	Asphalt concrete for surfacing - hot mix.	m³	Overlay or continuously repave surface by hot bituminous mixture
11		16.70.001	Base repair - Dense Bitumen Macadam (DBM)	m³	Place dense bitumen macadam for base material and roll
11 2	Milling and	16.80.010	Milling the existing bituminous layer to spoil	m ³	Mill mechanically the existing bituminous layer to spoil
11	Paving	16.80.015	Milling the existing bituminous layer for reuse	m³	Mill mechanically the existing bituminous layer and stockpile for reuse or recycle
17. 0	Concrete Work	«s			

No	Work Category	Code	Work Item Name	Unit	Description
11		17.60.001	Concrete work (class 15/20)	m³	Provide, place and compact class 15/20 concrete mixture for blinding.
11 5	Concrete Work	17.60.002	Concrete work (class 20/20)	m³	Provide, place and compact class 20/20 concrete mixture.
11 6		17.60.002a	Concrete work (class 25/20)	m³	Provide, place and compact class 25/20 concrete mixture.
11 7	Formwork	17.60.003	Vertical formwork class F2 finish	m³	Provide and erect formwork of class F2 finish to the vertical direction
11 8	Formwork	17.60.004	Horizontal formwork class F2 finish	m³	Provide and erect formwork of class F2 finish to the horizontal direction
11 9	Reinforcem	17.80.004	Reinforcement work (below 16mm)	ton	Provide, cut bend and fix into position high yield reinforcement bar below 16mm
12 0	ent	17.80.005	Reinforcement work (above 16mm)	ton	Provide, cut bend and fix into position high yield reinforcement bar above 16mm
20. F	Road Furniture	Repair and Ma	intenance		
12 1	Boundary	20.50.001	Road reserve boundary posts	No	Provide and erect road reserve boundary posts (size 1.2 x 0.2 x 0.2)
12	posts	20.50.004	Edge marker posts	No	Provide and erect edge marker posts
12 3		20.50.007	Road markings - white paint	m³	Provide reflectorized white paint for road markings (w = 10cm)
12		20.70.011	Road markings - white thermoplastic material	m³	Renew faded or missing white road markings (w = 10cm) with thermoplastic material
12 4a	Road Marking	20.70.011a	Road markings on surface dressed pavement- white thermoplastic material	m ³	Renew faded or missing white road markings on surface dressed pavement (w = 10cm) with thermoplastic material
12 5		20.50.006	Road markings - yellow paint	m³	Provide reflectorized yellow paint for road markings (w = 10cm)
12 6		20.70.010	Road markings - yellow thermoplastic material	m³	Upgrade faded or missing yellow road markings (w = 10cm) with thermoplastic material

No	Work Category	Code	Work Item Name	Unit	Description
12 6a		20.70.010a	Road markings on surface dressed pavement- yellow thermoplastic material	m³	Renew faded or missing yellow road markings on surface dressed pavement (w = 10cm) with thermoplastic material
12 7		20.50.107	Road marking black paint	m³	Provide reflectorized black paint for road markings (w = 10cm)
12 8		20.70.002	Warning signs	No	Provide and erect priority, prohibitory or mandatory signs
12 9	Road Sign	20.70.005	Priority, prohibitory or mandatory signs	No	Priority, prohibitory or mandatory signs
13 0	Erection	20.70.004	Standard informatory signs	No	Provide and erect informatory signs
13 1		20.70.006	Non-standard informatory signs	No	Provide and erect non-standard warning signs
13	Kerb Installation	20.50.012	Kerbs	m	Provide lay and joint concrete class 20/20 kerbs in support to carriageway, bus bays and junctions
13	Kilometre marker post Installation	20.50.013	Kilometre marker posts	No	Kilometre marker post Installation.
13 4		20.50.017	Concrete bollards	No	Concrete bollard Installation (diameter 0.2m, length 0.9m, embedded depth 0.45m)
13	Bollard Installation	20.50.021	Steel bollards	No	Place and provide gauge 16 steel pipe Bollards of diameter 150 mm and 1.05m above the ground embedded to a depth of 0.45m at place
13 6	Reflective Stud Installation	20.50.019	Reflective studs	No	Install reflective studs along the centre line
13	Microtunnel ing	20.60.002	Microtunneling for a 150mm diameter PVC (polyvinyl chloride) duct	m	Conduct microtunneling with a 150mm dia. PVC duct (under silt or sand condition)
13 8	_	20.60.002a	Horizontal drilling	m	Conduct horizontal drilling for 150mm hole in diameter (under gravel condition)
13 9	Street light Installation	20.60.017	Street lighting pole (7.6m)	No	Provide and install 7.6m street lighting pole including cables accessories and lamp.

No	Work Category	Code	Work Item Name	Unit	Description	
14 0	20.60.018 Street lighting pole (10m) No		No	Provide and install 10.0m street lighting pole including cables accessories and lamp.		
14 I		20.60.016	Street lighting control panel	ighting panel No lighting pole including cable accessories and lamp.		
14		20.60.315	Electric cable	m	Provide and install supply cables between the street lighting poles	
14		20.70.023a	Guardrail Repair Level I	piece (4m)	Removal of damaged guardrail and replacement with straightened beam	
14 4	Guardrail Repair	20.70.023Ь	Guardrail Repair Level 2	piece (4m)	Removal of damaged guardrail, replacement with a straightened beam and realignment of posts	
14 5		20.70.023c	Guardrail Repair Level 3	piece (4m)	Complete removal of damaged guardrail beam and installation with new beam, posts and spacers	

Appendix 2 – Price List

Price List (Labour, Machinery, Material)

Refer to official price index
Refer to recent market price (surveyed by Cost Surveyors) Ь Provisional price

South Rift

No	Item	Code	Name	Туре	Unit	Unit Price 2025	Source 2025	
		22.50.001	Support Staff		Person Day	712	Wage Order 2024	a
	Labour		Unskilled labour		Person Day	712	Wage Order 2024	a
I	(South Rift		Artisans G2		Person Day	1,211	Wage Order 2024	a
	Region)		Skilled Labour: Overseer		Person Day	1,467	Wage Order 2024	a
			Skilled Labour: Operator		Person Day	1,647	Wage Order 2024 MTD Hire Rate	a
		22.61.101	Truck Flat bed: 2.5 - 5 Tonnes	4t	Hour	1,990		a b
			Truck with crane Water Tanker: 6000 - 8000 Lt.	4t	Hour	2,550 1,780	2025 March Market rate MTD Hire Rate	a
			Motor Grader (e.g. CAT 112F): 100 - 130 HP		Hour	4,180	MTD Hire Rate	a
			Bulldozer	BD65EX	Hour	7,440	MTD Hire Rate	a
		22.63.101	Excavator	130-150hp	Hour	6,530	MTD Hire Rate	a
		22.63.103	Backhoe loader	130-150hp	Hour	5,875	2025 March Market rate	ь
		22.64.001	Pedestrian Roller : 700 - 1000 Kg.		Hour	1,150	MTD Hire Rate	a
			Single drum steel Vibrator roller: 9-10T, 130 HP		Hour	4,253	2025 March Market rate	Ь
			Pneumatic Roller: IOT, I30HP		Hour	3,650	MTD Hire Rate	a
			Road Marking Machine		Hour	570	MTD Hire Rate	a
		22.65.101	Melting pod (for paint)	200 - 350kg	Hour	2,789	Nairobi 2025 Rates	Ь
2	Machinery	22.67.001	Grass cutter	150cm, 35hp	Hour	120	MTD Hire Rate	a
	[22.67.004	Bitumen Sprayer H/Operated	200L	Hour	410	MTD Hire Rate	a
	[22.67.005	Vibrator P/Tamper		Hour	400	MTD Hire Rate	a
	[Milling machine	197hp	Hour	3,073	Nairobi 2025 Rates	Ь
	[Resurface machine	I 20hp	Hour	42,084	Nairobi 2025 Rates	Ь
		22.67.103	Road heater	63hp	Hour	26,019	Nairobi 2025 Rates	Ь
			Asphalt finisher	37H	Hour	5,269	Nairobi 2025 Rates	Ь
		22.67.105	Power suction car	4t	Hour	9,141	Nairobi 2025 Rates	Ь
			Muddy water processing machine		Day	53,778	Nairobi 2025 Rates	Ь
			Boring machine	81kw	Day	59,218	Nairobi 2025 Rates	Ь
			Air compressor	150CFM, 4250LPM	Day	4,600	MTD Hire Rate	a .
			Asphalt/Bitumen cutter		Hour	1,188	2025 March Market rate	Ь.
		22.67.110	Chip spreader		Hour	3,655	2025 March Market rate	Ь
		22.69.009	Fine aggregates(sand)		m3	2,531	2025 March Market rate	Ь
		22.70.001 22.70.002	Fine aggregates(stone dust)		m3	2,177 1,993	2025 March Market rate 2025 March Market rate	Ь
	-	22.70.002	Graded aggregates (ballast)		m3 m3	506	2025 March Market rate	Ь
		22.70.003	Water Cement (ordinary portland)		Kg	14	2025 March Market rate	Ь
			Hydrated lime		Kg	28	2025 March Market rate	Ь
		22.71.012	Square twisted bars 16mm		t	106,046	2025 March Market rate	ь
		22.72.001	Precast concrete culvert - 450mm		m	1,971	2025 March Market rate	Ь
			Precast concrete culvert - 600mm		m	2,515	2025 March Market rate	Ь
			Precast concrete culvert - 900mm		m	4,092	2025 March Market rate	Ь
		22.72.004	Precast concrete culvert - I 200mm		m	8,082	2025 March Market rate	Ь
		22.72.016	Coarse aggregates(chippings) - 3/6mm		m3	1,748	2025 March Market rate	Ь
		22.72.017	Coarse aggregates(chippings) - 6/10mm		m3	1,688	2025 March Market rate	Ь
		22.72.018	Coarse aggregates(chippings) - 10/14mm		m3	2,170	2025 March Market rate	Ь
		22.72.019	Coarse aggregates(chippings) - 14/20mm		m3	2,299	2025 March Market rate	Ь
			Stone dust		m3	1,786	2025 March Market rate	Ь
		22.72.021	Gravel material (murram)		m3	1,968	2025 March Market rate	Ь
3	Material		Hardcore		m3	1,755	2025 March Market rate	Ь
	"	22.72.023	Crusher run material (Graded crushed stone)		m3	2,207	2025 March Market rate	Ь
		22.72.024	Quarry waste material		m3	1,876	2025 March Market rate	Ь.
			Precast concrete culvert - 300mm		m2	1,480	2025 March Market rate	Ь
			Stone		m3	1,755	2025 March Market rate	Ь
			Gully pot with grating	(00*220*2FF	Set	17,963	2025 March Market rate	Ь
			Invert block drain Invert block drain	600*330*355	No.	918 848	2025 March Market rate Nairobi 2025 Rates + Haulage	Ь
				3"*9"*24"	No.	241	2025 March Market rate	Ь
		22.72.106	Side Slab concrete block Manhole cover slab	1220*150	No.	5,751	Nairobi 2025 Rates + Haulage	Ь
		22.72.107		1220 130	m3	569	2025 March Market rate	Ь
			Soil (hard)		m3	627	2025 March Market rate	Ь
			Premix - AC Type I (cold)		m3	54,024	Nairobi 2025 Rates + Haulage	Ь
			Premix - AC Type I (told)		m3	24,528	2025 March Market rate	Ь
			Dense Bitumen Macadam		m3	22,156	2025 March Market rate	Ь
			Bituminous sealant (K-160)		m3	106,034	2025 March Market rate	Ь
			MC 30 Bitumen		litre	134	2025 March Market rate	Ь
			80/100 Pen grade bitumen		litre	114	2025 March Market rate	Ь
_	L		Fuel	Diesel	litre	141	EPPRA	a
		22.77.001	Mesh wire 8' x 4' gauge 18		m2	993	2025 March Market rate	Ь
		22.77.101	Gabion mesh	2m*1m = 2m2	No.	3,346	2025 March Market rate	Ь
	[Gabion Mattress	I0mm	m2	3,191	2025 March Market rate	Ь
		22 77 103	Flat metal plate	1/16-1/18	m2	1,110	2025 March Market rate	Ь
	[Steel pipe					_

I of 2 South Rift Price List

No	Item	Code	Name	Туре	Unit	Unit Price 2025	Source 2025	
		22.77.105	Bolts with nuts	8cm	Set	216	2025 March Market rate	Ь
		22.77.106	Brackets		No	314	2025 March Market rate	Ь
		22.77.107	Steel angle	125*5mm	kg	550	2025 March Market rate	Ь
		22.77.108	Steel plate	450*3mm	kg	266	2025 March Market rate	Ь
		22.77.109	Steel bollard	SGP. 5B. 125A	kg	827	2025 March Market rate	Ь
		22.77.110	Mesh wire Cast iron manhole cover	A142 600*450 heavy duty with	m2 No.	280 11,940	2025 March Market rate Nairobi 2025 Rates + Haulage	Ь
		22.78.101	Cypress	frame for fixed deck	m3	66,767	2025 March Market rate	ь
		22.78.102	Wooden formwork panel		m2	866	2025 March Market rate	Ь
		22.79.003	Road marking paint yellow		litre	942	2025 March Market rate	Ь
		22.79.004	Road marking paint white		litre	913	2025 March Market rate	Ь
		22.79.005	Thermoplastic paint yellow	premixed with primer and glass beads	Kg	453	Nairobi 2025 Rates + Haulage	Ь
3	3 Material	22.79.006	Thermoplastic paint white	premixed with primer and glass beads	Kg	425	Nairobi 2025 Rates + Haulage	Ь
		22.79.012	Reflective 'cat' eyes		No	776	2025 March Market rate	Ь
		22.79.013	Reflective mark posts	White PVC post 1400	No.	1,293	Nairobi 2025 Rates + Haulage	Ь
		22.79.101	Road marking paint black		litre	911	Nairobi 2025 Rates + Haulage	Ь
		22.79.104	Reflective paint		litre	1,114	Nairobi 2025 Rates + Haulage	Ь
		22.79.105	White paint		litre	861	2025 March Market rate	Ь
		22.79.106	Black paint		litre	847	2025 March Market rate	Ь
		22.79.107	Road Kerb	12.25*24.5	No.	431	2025 March Market rate	Ь
		22.79.108	Road channel	9.8*12.25	No.	275	2025 March Market rate	Ь
			Duct Pipe (PVC150)		m	411	2025 March Market rate	Ь
		22.79.110	Equipment for lead pipe jacking	196kN	Day	31,938	Nairobi 2025 Rates	Ь
			Equipment for lead pipe jacking (fixing part)		Day	1,425	Nairobi 2025 Rates	Ь
		22.79.112	Equipment for lead pipe jacking (moving part)		m	187	Nairobi 2025 Rates + Haulage	Ь
		22.79.113	Equipment for Underground pipe jacking	196kN	Day	19,880	Nairobi 2025 Rates	Ь
		22.79.114	Equipment for Underground pipe jacking (fixing part)		Day	12,801	Nairobi 2025 Rates	Ь
		22.79.115	Equipment for Underground pipe jacking (moving part)		m	9,606	Nairobi 2025 Rates + Haulage	Ь
		22.79.116	Water stopper		No.	3,664	2025 March Market rate	Ь
		22.79.117	Concrete anchor		No.	243	2025 Rates + Haulage	Ь
			Water stop cement		Kg	185	2025 March Market rate	Ь
			Aggregation(jacking)		kg	13	Nairobi 2025 Rates + Haulage	Ь
		22.79.120	Aggregation(washing)		kg	12	Nairobi 2025 Rates + Haulage	Ь
		22.79.121	Shank-rod	90mm	No.	297,712	Nairobi 2025 Rates + Haulage	Ь
		22.79.122	Driving-adapter		No.	1,579	Nairobi 2025 Rates + Haulage	Ь
		22.79.123	drilling-pipe		No.	51,295	Nairobi 2025 Rates + Haulage	Ь
		22.79.124	Ring-bit		No.	101,032	Nairobi 2025 Rates + Haulage	Ь
		22.79.125	Water-swivel		No.	95,145	Nairobi 2025 Rates + Haulage	Ь
		22.79.126	Cutter-set		No.	45,914	Nairobi 2025 Rates + Haulage	Ь
		22.79.127	Core-tube		No.	46,299	Nairobi 2025 Rates + Haulage	Ь
			Magnifying-bit		No.	506,456	Nairobi 2025 Rates + Haulage	Ь
		22.79.129	Earth bar	10*1500mm	No.	891	2025 March Market rate	Ь
			Lighting pole	7.6m	No.	26,972	Nairobi 2025 Rates + Haulage	Ь
			Lighting pole	10.0m	No.	78,158	Nairobi 2025 Rates + Haulage	Ь
		22.79.132	Cable	for light	m	255	2025 March Market rate	Ь
		22.79.133	Accessories	for light	Set	7,181	2025 March Market rate	Ь
		22.79.134		1	No.	14,943	Nairobi 2025 Rates + Haulage	Ь
			Control panel		No.	37,660	Nairobi 2025 Rates + Haulage	Ь
		22.79.136		for control panel	m C-+	2,241	2025 March Market rate	Ь
			Accessories	for control panel	Set	40,796	Nairobi 2025 Rates + Haulage 2025 March Market rate	Ь
		22.79.138		+	No.	5,819 259	2025 March Market rate 2025 March Market rate	Ь
3	Material			+	m2	1,667	Nairobi 2025 Rates + Haulage	_
		22.79.140			m3	3,715	2025 March Market rate	Ь
			Warning triangular sign	600mm	m3 No.	14,544	Nairobi 2025 Rates + Haulage	Ь
			Priority triangular sign	600mm	No.	14,544	Nairobi 2025 Rates + Haulage	Ь
		22.79.143		OUUIIIII	No.	18,502	Nairobi 2025 Rates + Haulage Nairobi 2025 Rates + Haulage	Ь
			Non-standard informatory sign	less than 1m2	No.	28,447	Nairobi 2025 Rates + Haulage	Ь
			Guardrail Beam	4m	No.	10,991	2025 March Market rate	Ь
		22.79.151	Guardrail Post	140 mm dia, 6 gauge	m	9,289	2025 March Market rate	Ь
			Bolts with nuts and washers (short)	i io iiiii dia, o gauge	No.	195	2025 March Market rate	Ь
			Bolts with nuts and washers (short)	+	No.	227	2025 March Market rate	Ь
		22.79.154		Petrol	litre	149	EPPRA	a
			Pick up truck	. 50/0/	day	11,716	2025 March Market rate	ь
		22.79.156		2 ton	day	16,000	2025 March Market rate	Ь
		22.79.157			litre	398	2025 March Market rate	Ь
		22.79.158	Cement (OPC)	+	kg	14	2025 March Market rate	Ь
		22.79.159			Hour	5,269	Nairobi 2025 Rates	Ь
			Hessian cloth		m2	203	2025 March Market rate	Ь
		22.79.161	K-160		litre	106	2025 March Market rate	Ь
			Reflecting Glass Beads	1	kg	139	2025 March Market rate	Ь
	i .	22.79.163	Electricity		Kw/h	27	KPLC	a
		22.77.103						

South Rift Price List 2 of 2